

The worlds smallest wireless energy sensor





Contents

Application guide	3
Functions and configuration	5
Technical characteristics	7
Dimensions	8
Extension kits OP	9

PowerTag Application guide



PowerTag - Wireless energy sensors on outgoers

- U, I, V, P values
- Active energy partial and total values, class 1 accuracy
- Wireless communication
- Voltage loss alarm
- Load balance

Acti 9 Smartlink Si D - Wireless access point

- Concentrates PowerTag sensors
- Ethernet connection (Modbus TCP/IP)
- 230 V AC power supply, 54 mm wide

Your need

A solution with the smallest footprint, a low investment to match energy regulations and monitor main circuits.


Our solution

PowerTag wireless energy sensors for <63 outgoers monitoring.

Benefits

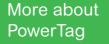
- The right level of monitoring at the right place
- Class 1 energy measurement
- Wiring reduced to the essential
- Smallest footprint, fitting in existing panels
- Standalone system with no additional software required
- Open system compatible with your BMS/EMS







- Office buildings
- Administration
- Healthcare
- Hotels
- Education



http://www.schneider-electric.com/ en/product-range-selector/61356



Implement your simple solution in a few steps



Installation

Outgoer energy sensor

- PowerTag sensors can be installed with no space lost inside the distribution board
- Wireless communication with Smartlink Si D simplify the wiring



Commissioning

- Free commissioning software for PowerTags
- · Easy to use communication test report



Operation

- Email 25 different alarms:
 - 1. Overload 50% or 80%
 - 2. Voltage loss and
 - 3. Specific thresholds of U,I,V,P,PF
- Instant values of U,I,V,P,PF,E available on web pages
- Class 1 accuracy to identify precisely where to save energy

Product	Description	Cat. no.
PowerTag	Energy sensor - 3P	A9MEM1540
PowerTag	Energy sensor - 1P with neutral lead	A9MEM1520
Top or Bottom Extension kit	Acti 9 Smartlink Si D, terminal block, communication & power cables	A9PTGEXTNP
or Side extension kit	Acti 9 Smartlink Si D, terminal block, communication & power cables	A9PTGRK

PowerTag Functions and configuration





Test software: Acti 9 Smart Test

■ Electrical continuity test (cabling of connected devices)

N

A9MEM1542



- Communication Testing of wired,
- wireless devices, analog and Modbus devices...
- Editing of a complete test report (Excel, pdf) with the Modbus communication registers for easy integration into a supervision system
- Windows XP, Windows 7, Windows 8 and Windows 10 compatible
- Downloadable from: schneider-electric.com

IEC 61557-12 PMD/DD/K55/1

PowerTags are energy sensor modules for 1P, 1P+N, 3P and 3P+N networks. They are mounted directly on equipment of the Acti 9 or Multi 9 range at intervals of 18 mm up to 63 A.

Functions

Combined with Acti 9 Smartlink SI B (Ethernet) or Acti 9 Smartlink SI D (Ethernet) by radio-frequency communication, PowerTag sensors measure the following values in accordance with the IEC 61557-12 standard

- Cumulative active energy, total and partial (kWh).
- Rms values:
- □ phase-to-neutral and phase-to-phase voltages (V),
- □ currents per phase (A),
- □ total active power and active power per phase (W),
- power factor.

Installed upstream or downstream of a protective device, they measure useful data for diagnosis of the associated circuit.

- Class 1 measurement accuracy of energy and current, and class 0.5 of voltage
- Configuration
- Recognition of the device in the Acti 9 Smart Test configuration software: the product flashes in the switchboard during configuration for easy recognition.
- Addition of context-related information to Acti 9 Smart Test (name of the load, energy usage, single-line circuit label).
- Partial energy counter can be reset or preset to a special value via the software.

Integration in Acti 9 Smartlink

- Use of a wireless concentrator to report data:
- $\hfill \Box$ Acti 9 Smartlink SI B (Ethernet) for a complete metering, monitoring and control solution,
- ☐ Acti 9 Smartlink SI D (Ethernet) for a metering and monitoring solution only.
- Native display, in Smartlink's embedded web pages, of the quantities measured by the PowerTag sensors.
- Load monitoring
- □ alarm sent by the sensor in the event of a voltage loss,
- □ pre-alarms on predefined thresholds (50 %, 80 %) or customized thresholds (thresholds on currents, power, voltages and cumulative energies).
- Alarm management on current/voltage/load level thresholds by e-mail.
- Display of alarms and pre-alarms on Smartlink embedded web pages.
- Easy integration into system with Com'X200, Com'X 510 and other Schneider Electric software and third-party Building Management Systems (BMS's) thanks to the Acti 9 Smart Test report in Excel format. This report provides dynamically all the Modbus registers, including bits and meanings associated, for an easy integration into the software.
- Remote metering possible using the Smartlink monitoring page.


The street is the street of th

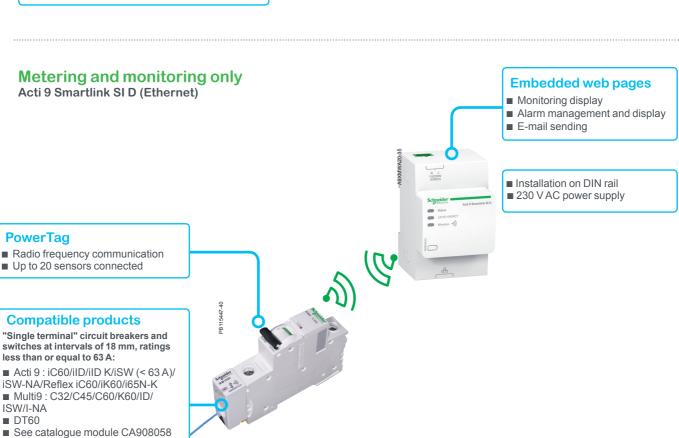
Catalogue numbers

PowerTa	g	
Туре	Type of mounting	Cat. no.
1P	Top and bottom	A9MEM1520
1P+N	Тор	A9MEM1521
	Bottom	A9MEM1522
3P	Top and bottom	A9MEM1540
3P+N	Тор	A9MEM1541
	Bottom	A9MEM1542

PowerTag Functions and configuration







PowerTag Technical characteristics





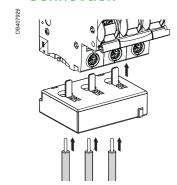
Technical characteristics

recilinear chara	000113	100	
Main characteristics			
Rated voltage	Un	Phase-to-neutral	230 V AC ± 20 %
		Phase-to-phase	400 V AC ± 20 %
Frequency			50/60 Hz
Maximum operating current	Imax		63 A
Saturation current			130 A
Maximum consumption			≤2 VA
Starting current	Ist		40 mA
Base current	lb		10 A
Additional characteristic	cs		
Operating temperature			-25°C to +60°C
Storage temperature			-40°C to +85°C
Overvoltage category		As per IEC 61010-1	Cat. III
Measuring category		As per IEC 61010-2-30	Cat. III
Pollution degree			3
Altitude			≤2000 m
Degree of protection		Device only	IP20
		IK	05
Radio-frequency commi	ınicatio	n	
ISM band 2.4 GHz			2.4 GHz to 2.4835 GHz
Channels		As per IEEE 802.15.4	11 to 26
Isotropic Radiated Power		Equivalent (EIRP)	0 dBm
Maximum transmission time			< 5ms
Channel occupancy		For 1 device	Messages sent every 5 seconds
Characteristics of meas	uring fu	nctions	
Function		Performance category as per IEC 61557-12	
Active power	Р	1	9 W to 63 kW
Active energy	Ea	1	Total and partial 0 to 9999999999 kWh
Current	I	1	2 A to 63 A
Voltage	U	0.5	Un ± 20 %
Power factor	PFA	1	0 to 1

PowerTag Dimensions



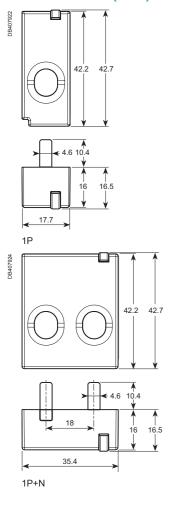
Connection

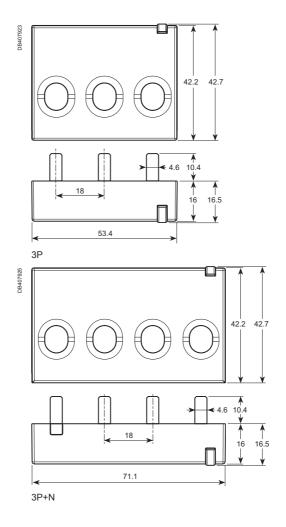


Stripping	Copper ca	ıbles				
length	Rigid		Flexible §	DB123554	Flexible with	h ferrule
	DB112804	DB123653	190 H			
18 mm ^(*)	1.5 to 16 mm ²	2 x 1.5 to 2.5 mm ²	1.5 to 16 mm ²	2 x 1.5 to 2.5 mm ²	-	-
18 mm	-	-	-	-	1.5 to 16 mm ²	2 x 1.5 to 2.5 mm ²

- Mounting with 18 mm ferrule recommended.
- (*) Without ferrule/cable ends, respect the stripping length stated on the associated products.

Dimensions (mm)





Weight (g)

PowerTag	
Туре	
1P	16.4
1P+N	17.5
3P	28
3P+N	35

PowerTag Extension kits OP



Top/bottom extension kit for Acti9 Isobar type B boards

Main characteristics	
Cat. no	A9PTGEXTNP
Height (mm)	185
Width (mm)	490
Depth (mm)	115

Major components Include:

- 230V AC Acti 9 Smartlink SID: A9XMWA20
- Distribution block fitted for neutral connection of 1P with neutral wire PowerTags (1P+N, 3P & 3P+N PowerTags do not have neutral connection)
- RJ45 industrial Ethernet connector fitted for quick and easy connection



Side Extension kit for Acti9 Isobar type B boards

Main characteristics	
Cat. no	A9PTGRK
Height (mm)	340
Width (mm)	135
Depth (mm)	115

Major components Includes:

- 230V AC Acti 9 Smartlink SID: A9XMWA20
- Distribution block fitted for neutral connection of 1P with neutral wire PowerTags (1P+N, 3P & 3P+N PowerTags do not have neutral connection)
- RJ45 industrial Ethernet connector fitted for quick and easy connection





230V AC Smartlink SID



Distribution block



RJ45 Industrial Ethernet connector

Notes

Life Is On



About Schneider Electric

Schneider Electric is the global specialist in energy management and automation. With revenues of €27 billion in FY2015, our 160,000+ employees serve customers in over 100 countries, helping them to manage their energy and process in ways that are safe, reliable, efficient and sustainable. From the simplest of switches to complex operational systems, our technology, software and services improve the way our customers manage and automate their operations. Our connected technologies reshape industries, transform cities and enrich lives.

At Schneider Electric, we call this Life Is On.

Schneider Electric

United Kingdom Ireland
Stafford Park 5, Head office, Block A
Telford

Telford Maynooth Business Campus Shropshire Maynooth, Co. Kildare W23 Y7X0
Tel: 0870 608 8 608 Tel: 1 800 805 800
Fax: 0870 608 8 606 Fax: (01) 601 2201

www.schneider-electric.co.uk www.schneider-electric.com/ie

February 2017 SE9776 ©2017 Schneider Electric. All Rights Reserved. All trademarks are owned by Schneider Electric Industries SAS or its affiliated companies.

